

Major Road:SINCLAIR ROADMinor Road:HOBBS STREETMunicipality:District of Saanich

File Name: Sinclair Road And Hobbs Street - February 2023.xlsx

Location #: TIN000211 **Count ID:** 2023040

Date: February 28, 2023

Day-of-week: Tuesday

Intersection Type: 4-leg
Signalized: No

Weather: Rain in morning, Partly cloudy, 5°

Vehicle Classification: Car, Trucks, Pedestrian, Bikes

Time of Day	Start	End	Duration
AM	07:30	09:30	02:00
MD	-	-	-
PM	14:00	18:00	04:00
Total	07:30	18:00	06:00

Notes

Comments

Tue Feb 28, 2023

Full Length (7:30 AM-9:30 AM, 2 PM-6 PM)

All Classes (Motorcycles, Lights, Single-Unit Trucks, Articulated Trucks, Buses, Pedestrians, Bicycles on Road,

Bicycles on Crosswalk)

All Movements

ID: 1045675, Location: 48.461937, -123.299194, Site Code:

TIN000211



McElhanney

Provided by: McElhanney Kamloops 710 Laval Crescent, Kamloops, BC, V2C5P3, CA

	Sinclai						Hobbs S						Sinclair						Hobbs S					
Direction	Southb						Westbo						Northbo						Eastbour					
Time	R	T	L	U	App	Ped*	R	T	L	U	App		R	T	L	U	App		R	T	L U			_
2023-02-28 7:30AM	0	11	2	0	13	1	4	0	10	0	14	3	5	22	1	0	28	0	0	0		0 0	2	5
7:45AM	0	12		0	14	0	1	0	13	0	14	2	18	20		0	38	0	0	0		0 0		6
Hourly Total	0	23	4	0	27	1	5	0	23	0	28	5	23	42		0	66	0	0	0		0 0		12
8:00AM	0	21	3	0	24	0	3	0	11	0	14	0	15	21	1	0	37	0	0	0		0 0		7
8:15AM	0	21	1	0	22	0	4	0	10	0	14	3	22	29	0	0	51	4	0	0		0 0		8
8:30AM	0	34	8	0	42	0	3	0	10	0	13	0	21	28	0	0	49	0	0	0		0 2		10
8:45AM	1	31	3	0	35	0	3	0	18	0	21	2	8	20	0	0	28	2	0	0		0 0		8
Hourly Total	1	107	15	0	123	0	13	0	49	0	62	5	66	98	1	0	165	6	0	0	2	0 2	12	35
9:00AM	0	29	0	0	29	0	4	0	5	0	9	0	10	30	0	0	40	0	1	0		0 1	2	7
9:15AM	0	24	4	0	28	0	3	0	6	0	9	3	8	19	0	0	27	0	0	2	0	0 2	1	6
9:30AM	0	0	0	0	0	0	0	0	0	0	0	0	0	0	0	0	0	0	0	0	0	0 0	0	
Hourly Total	0	53	4	0	57	0	7	0	11	0	18	3	18	49	0	0	67	0	1	2	0	0 3	3	14
2:00PM	0	46	4	0	50	0	5	1	6	0	12	0	7	38	0	0	45	5	0	0	0	0 0	6	10
2:15PM	1	47	7	0	55	0	7	0	5	0	12	1	18	52	0	0	70	1	0	0	0	0 0	4	13
2:30PM	0	58	6	0	64	1	7	0	8	0	15	0	18	41	0	0	59	2	1	1	0	0 2	12	14
2:45PM	0	52	5	0	57	0	12	0	18	0	30	0	13	53	0	0	66	0	1	0	2	0 3	8	15
Hourly Total	1	203	22	0	226	1	31	1	37	0	69	1	56	184	0	0	240	8	2	1	2	0 5	30	54
3:00PM	0	65	3	0	68	0	9	0	14	0	23	1	16	52	0	0	68	1	0	0	0	0 0	11	15
3:15PM	1	49	7	0	57	0	2	0	4	0	6	3	14	50	1	0	65	0	0	1	0	0 1	3	12
3:30PM	1	49	9	0	59	0	4	0	9	0	13	2	17	71	0	0	88	1	0	1	0	0 1	10	16
3:45PM	2	46	19	0	67	1	4	0	10	0	14	1	20	68	1	0	89	0	1	1	0	0 2	7	17
Hourly Total	4	209	38	0	251	1	19	0	37	0	56	7	67	241	2	0	310	2	1	3	0	0 4		62
4:00PM	0	60	9	0	69	0	7	0	20	0	27	2	15	39	0	0	54	1	0	0		0 0		15
4:15PM	1	44	7	0	52	0	5	1	10	0	16	0	15	64	0	0	79	0	1	1		0 2		14
4:30PM	2	66	9	0	77	0	5	1	13	0	19	3	11	51	1	0	63	2	0	0		0 1		16
4:45PM	1	39	11	0	51	0	8	1	16	0	25	2	14	61	0	0	75	1	1	0		0 3		15
Hourly Total	4	209	36	0	249	0		3	59	0	87	7	55	215	1	0	271	4	2	1		0 6		61
5:00PM	0	48	13	0	61	0	20	0	13	0	33	3	15	33	0	0	48	1	0	0		0 1		14
5:15PM				0		0	20					0	7			_		0				0 0		11
5:30PM	0	42	4	0	48		3	1	16	0	19	0		45	0	0	52 57		0	0				11
	0	40		0	44	0		0	10		13		11	46		0		0	0	0				_
5:45PM	_	43	4		47	3	4	0	4	0	8	2	10	50	0	_	60		0	0		0 0	14	11
Hourly Total	0	173	27	0	200	3	29	1	43	0	73	5	43	174	0	0	217	2	0	0		0 1	39	49
6:00PM	0	0	0	0	0	0	0	0	0	0	0	0	0	0	0	0	0	0	0	0		0 0		
Hourly Total	0	0	0	0	0	0		0	0	0	0	0	0	0	0	0	0	0	0	0		0 0	0	
Total	10	977	146		1133	6	129	5	259	0	393	33		1003	5	0	1336	22	6	7		0 21	164	288
% Approach		36.2%			-	-			55.9% (-	-	24.6% 7				-	-			38.1% 09		-	
% Total	0.3%	33.9%	5.1%	0% 3	39.3%	-	4.5%		9.0% ()% 1	3.6%	-	11.4% 3	34.8%		0% 4	16.3%	-	0.2%	0.2%	0.3% 09	6 0.7%	-	
Motorcycles	0	0	0	0	0	-	0	0	0	0	0	-	0	0	0	0	0	-	0	0		0 0	-	
% Motorcycles	0%	0%	0% (0%	0%	-	0%	0%	0% 0)%	0%	-	0%	0%	0% (0%	0%	-	0%	0%	0% 0%	6 0%	-	09
Lights	10	959	144		1113	-	125	5	255	0	385	-	327	990	5	0	1322	-	6	7	6	0 19	-	283
% Lights	100% 9	98.2% 9	98.6%	0% 9	98.2%	-	96.9% 1	.00% 9	98.5% ()% 9	8.0%	-	99.7% 9	98.7% 1	100% (0% 9	99.0%	-	100% 1	100%	75.0% 09	6 90.5%	-	98.59
Single-Unit Trucks	0	11	2	0	13	-	1	0	2	0	3	-	1	10	0	0	11	-	0	0	1	0 1	-	2
% Single-Unit Trucks	0%	1.1%	1.4%	0%	1.1%	-	0.8%	0%	0.8% ()%	0.8%	-	0.3%	1.0%	0% (0%	0.8%	-	0%	0%	12.5% 0%	6 4.8%	-	1.09
	0	0	0	0	0	-	0	0	0	0	0	-	0	1	0	0	1	-	0	0	0	0 0	-	
Articulated Trucks	00/	0%	0% (0%	0%	-	0%	0%	0% 0)%	0%	-	0%	0.1%	0% (0%	0.1%	-	0%	0%	0% 0%	6 0%	-	09
Articulated Trucks % Articulated Trucks	0%		0	0	4	-	1	0	0	0	1	-	0	2	0	0	2	-	0	0	0	0 0	-	
	0%	4	U				0.00/	0%	0% 0)%	0.3%	-	0%	0.2%	0% (0%	0.1%	-	0%	0%	0% 0%	6 0%		0.29
% Articulated Trucks	0	0.4%			0.4%	-	0.8%	070	0 / 0 (,,,												0 070	_	
% Articulated Trucks Buses % Buses	0			0%	0.4%	-	0.8%	0%	2		4	-	0	0	0	0	0	-	0	0	1			
% Articulated Trucks Buses	0 0% 0	0.4%	0% (0%		-		0		0	4	-	0 0%	0	0		0 0%	-	0 0%			0 1	-	0.39
% Articulated Trucks Buses % Buses Bicycles on Road	0 0% 0	0.4%	0% (0 0% (0%	3	- - 6	2	0	2 0.8% (0	4	- 33			0% (- 22			1	0 1	-	_
% Articulated Trucks Buses % Buses Bicycles on Road % Bicycles on Road Pedestrians	0 0% 0 0%	0.4% 3 0.3%	0% (0% 0 0% -	3 0.3% -		2 1.6%	0 0%	2 0.8% 0	0)% -	1.0%		0%	0%	0% (0% -	0%		0%	0%	1 12.5% 0% -	0 1 6 4.8%	160	_
% Articulated Trucks Buses % Buses Bicycles on Road % Bicycles on Road	0 0% 0 0%	0.4% 3 0.3%	0% (0% 0 0%	3 0.3% -	- - 6 100%	2 1.6%	0 0% -	2 0.8% 0 - -	0	1.0%	- 33 100% 0	0%	0%	0% (- -	0%	0%	- 22 100% 0	0%	0%:	1 12.5% 0%	0 1 % 4.8%	-	_

^{*}Pedestrians and Bicycles on Crosswalk. L: Left, R: Right, T: Thru, U: U-Turn

Tue Feb 28, 2023

Full Length (7:30 AM-9:30 AM, 2 PM-6 PM) All Classes (Motorcycles, Lights, Single-Unit Trucks, Articulated Trucks, Buses, Pedestrians, Bicycles on Road, Bicycles on Crosswalk) All Movements

ID: 1045675, Location: 48.461937, -123.299194,

Site Code: TIN000211

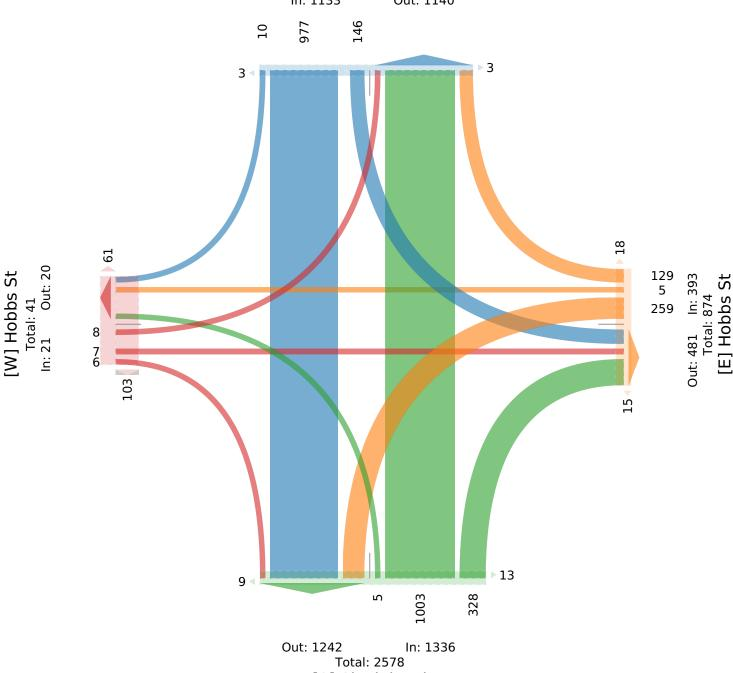


McElhanney

Provided by: McElhanney Kamloops 710 Laval Crescent, Kamloops, BC, V2C5P3, CA



Total: 2273 In: 1133 Out: 1140



[S] Sinclair Rd

- TMC

Tue Feb 28, 2023 AM Peak (8:15 AM - 9:15 AM) All Classes (Motorcycles, Lights, Single-Unit Trucks, Articulated Trucks, Buses, Pedestrians, Bicycles on Road, Bicycles on Crosswalk)

All Movements

ID: 1045675, Location: 48.461937, -123.299194, Site

Code: TIN000211



McElhanney

Provided by: McElhanney Kamloops 710 Laval Crescent, Kamloops, BC, V2C5P3, CA

Leg	Sinclai	r Rd					Hobbs	St					Sinclai	r Rd					Hobbs	St					
Direction	Southb	ound					Westbo	und	1				Northb	ound					Eastbo	und					
Time	R	T	L	U	App I	ed*	R	Т	L	U	App	Ped*	R	T	L	U	App	Ped*	R	T	L	U	App	Ped*	Int
2023-02-28 8:15AM	0	21	1	0	22	0	4	0	10	0	14	3	22	29	0	0	51	4	0	0	0	0	0	3	87
8:30AM	0	34	8	0	42	0	3	0	10	0	13	0	21	28	0	0	49	0	0	0	2	0	2	2	106
8:45AM	1	31	3	0	35	0	3	0	18	0	21	2	8	20	0	0	28	2	0	0	0	0	0	4	84
9:00AM	0	29	0	0	29	0	4	0	5	0	9	0	10	30	0	0	40	0	1	0	0	0	1	2	79
Total	1	115	12	0	128	0	14	0	43	0	57	5	61	107	0	0	168	6	1	0	2	0	3	11	356
% Approach	0.8%	89.8%	9.4%	0%	-	-	24.6%	0%	75.4% ()%	-	-	36.3%	63.7%	0% ()%	-	-	33.3%	0%	66.7% ()%	-	-	
% Total	0.3%	32.3%	3.4%	0%:	36.0%	-	3.9%	0%	12.1% ()% 1	16.0%	-	17.1%	30.1%	0% ()% 4	7.2%	-	0.3%	0%	0.6% ()% (0.8%	-	
PHF	0.250	0.846	0.375	-	0.762	-	0.875	-	0.597	-	0.679	-	0.693	0.892	-	- 1	0.824	-	0.250	-	0.250	- ().500	-	0.845
Motorcycles	0	0	0	0	0	-	0	0	0	0	0	-	0	0	0	0	0	-	0	0	0	0	0	-	(
% Motorcycles	0%	0%	0%	0%	0%	-	0%	0%	0% ()%	0%	-	0%	0%	0% ()%	0%	-	0%	0%	0% ()%	0%	-	0%
Lights	1	112	11	0	124	-	14	0	42	0	56	-	61	105	0	0	166	-	1	0	1	0	2	-	348
% Lights	100%	97.4%	91.7%	0% 9	96.9%	-	100%	0%	97.7% ()% 9	98.2%	-	100%	98.1%	0% ()% 9	8.8%	-	100%	0%	50.0% ()% 6	6.7%	-	97.8%
Single-Unit Trucks	0	3	1	0	4	-	0	0	1	0	1	-	0	2	0	0	2	-	0	0	0	0	0	-	7
% Single-Unit Trucks	0%	2.6%	8.3%	0%	3.1%	-	0%	0%	2.3% ()%	1.8%	-	0%	1.9%	0% ()%	1.2%	-	0%	0%	0% ()%	0%	-	2.0%
Articulated Trucks	0	0	0	0	0	-	0	0	0	0	0	-	0	0	0	0	0	-	0	0	0	0	0	-	(
% Articulated Trucks	0%	0%	0%	0%	0%	-	0%	0%	0% ()%	0%	-	0%	0%	0% ()%	0%	-	0%	0%	0% ()%	0%	-	0%
Buses	0	0	0	0	0	-	0	0	0	0	0	-	0	0	0	0	0	-	0	0	0	0	0	-	(
% Buses	0%	0%	0%	0%	0%	-	0%	0%	0% ()%	0%	-	0%	0%	0% ()%	0%	-	0%	0%	0% ()%	0%	-	0%
Bicycles on Road	0	0	0	0	0	-	0	0	0	0	0	-	0	0	0	0	0	-	0	0	1	0	1	-	1
% Bicycles on Road	0%	0%	0%	0%	0%	-	0%	0%	0% ()%	0%	-	0%	0%	0% ()%	0%	-	0%	0%	50.0% ()% 3:	3.3%	-	0.3%
Pedestrians	-	-	-	-	-	0	-	-	-	-	-	5	-	-	-	-	-	6	-	-	-	-	-	11	
% Pedestrians	-	-	-	-	-	-	-	-	-	-	-	100%	-	-	-	-	-	100%	-	-	-	-	- 1	100%	
Bicycles on Crosswalk	-	-	-	-	-	0	-	-	-	-	-	0	-	-	-	-	-	0	-	-	-	-	-	0	
% Bicycles on Crosswalk	-	-	-	-	_	-	-	-	_	-	-	0%	-	-	-	-	-	0%	-	-	_	-	-	0%	

^{*}Pedestrians and Bicycles on Crosswalk. L: Left, R: Right, T: Thru, U: U-Turn

Tue Feb 28, 2023 AM Peak (8:15 AM - 9:15 AM) All Classes (Motorcycles, Lights, Single-Unit Trucks, Articulated Trucks, Buses, Pedestrians, Bicycles on Road, Bicycles on Crosswalk) All Movements

ID: 1045675, Location: 48.461937, -123.299194,

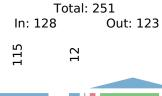
Site Code: TIN000211



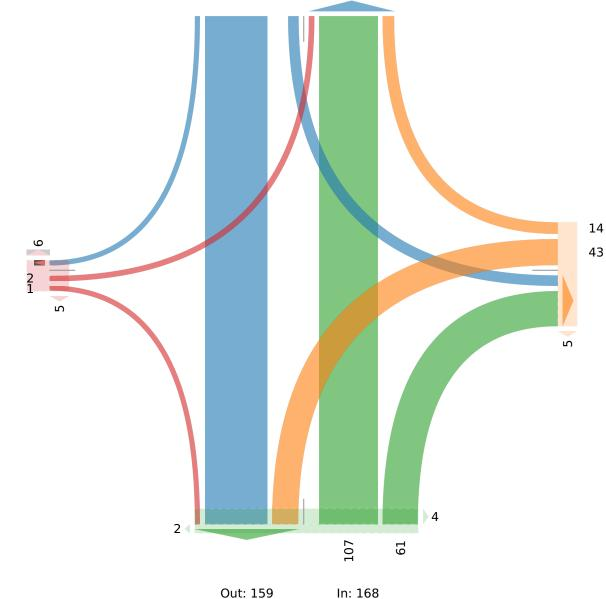
McElhanney

Provided by: McElhanney Kamloops 710 Laval Crescent, Kamloops, BC, V2C5P3, CA

[N] Sinclair Rd







Out: 159 In: 168 Total: 327 [S] Sinclair Rd

Tue Feb 28, 2023

PM Peak (3:30 PM - 4:30 PM) - Overall Peak Hour All Classes (Motorcycles, Lights, Single-Unit Trucks, Articulated Trucks, Buses, Pedestrians, Bicycles on Road, Bicycles on Crosswalk)

All Movements

ID: 1045675, Location: 48.461937, -123.299194, Site

Code: TIN000211



McElhanney

Provided by: McElhanney Kamloops 710 Laval Crescent, Kamloops, BC, V2C5P3, CA

Leg	Sinclai	ir Rd					Hobbs	St					Sinclaii	r Rd					Hobbs St							
Direction	Southb	oound					Westbo	und					Northb	ound					Eastbou	ınd						
Time	R	T	L	U	App	Ped*	R	Т	L	U	App	Ped*	R	T	L	U	App	Ped*	R	T	L	U	App	Ped*	Int	
2023-02-28 3:30PM	1	49	9	0	59	0	4	0	9	0	13	2	17	71	0	0	88	1	0	1	0	0	1	10	161	
3:45PM	2	46	19	0	67	1	4	0	10	0	14	1	20	68	1	0	89	0	1	1	0	0	2	7	172	
4:00PM	0	60	9	0	69	0	7	0	20	0	27	2	15	39	0	0	54	1	0	0	0	0	0	20	150	
4:15PM	1	44	7	0	52	0	5	1	10	0	16	0	15	64	0	0	79	0	1	1	0	0	2	7	149	
Total	4	199	44	0	247	1	20	1	49	0	70	5	67	242	1	0	310	2	2	3	0	0	5	44	632	
% Approach	1.6%	80.6%	17.8%	0%	-	-	28.6%	1.4%	70.0%	0%	-	-	21.6%	78.1%	0.3%	0%	-	-	40.0%	60.0%	0%	0%	-	-		
% Total	0.6%	31.5%	7.0%	0%:	39.1%	-	3.2%	0.2%	7.8%	0% 1	1.1%	-	10.6%	38.3%	0.2%	0% 4	19.1%	-	0.3%	0.5%	0%	0% (0.8%	-		
PHF	0.500	0.825	0.579	-	0.891	-	0.679	0.250	0.632	-	0.654	-	0.838	0.852	0.250	-	0.871	-	0.500	0.750	-	- 0	.625	-	0.920	
Motorcycles	0	0	0	0	0	-	0	0	0	0	0	-	0	0	0	0	0	-	0	0	0	0	0	-	(
% Motorcycles	0%	0%	0%	0%	0%	-	0%	0%	0%	0%	0%	-	0%	0%	0%	0%	0%	-	0%	0%	0%	0%	0%	-	09	
Lights	4	196	43	0	243	-	19	1	48	0	68	-	67	241	1	0	309	-	2	3	0	0	5	-	62	
% Lights	100%	98.5%	97.7%	0% 9	98.4%	-	95.0%	100%	98.0%	0% 9	7.1%	-	100%	99.6%	100%	0% 9	99.7%	-	100%	100%	0%	0% 1	.00%	-	98.9%	
Single-Unit Trucks	0	0	1	0	1	-	0	0	0	0	0	-	0	0	0	0	0	-	0	0	0	0	0	-		
% Single-Unit Trucks	0%	0%	2.3%	0%	0.4%	-	0%	0%	0%	0%	0%	-	0%	0%	0%	0%	0%	-	0%	0%	0%	0%	0%	-	0.29	
Articulated Trucks	0	0	0	0	0	-	0	0	0	0	0	-	0	0	0	0	0	-	0	0	0	0	0	-	(
% Articulated Trucks	0%	0%	0%	0%	0%	-	0%	0%	0%	0%	0%	-	0%	0%	0%	0%	0%	-	0%	0%	0%	0%	0%	-	09	
Buses	0	2	0	0	2	-	0	0	0	0	0	-	0	1	0	0	1	-	0	0	0	0	0	-		
% Buses	0%	1.0%	0%	0%	0.8%	-	0%	0%	0%	0%	0%	-	0%	0.4%	0%	0%	0.3%	-	0%	0%	0%	0%	0%	-	0.5%	
Bicycles on Road	0	1	0	0	1	-	1	0	1	0	2	-	0	0	0	0	0	-	0	0	0	0	0	-	3	
% Bicycles on Road	0%	0.5%	0%	0%	0.4%	-	5.0%	0%	2.0%	0%	2.9%	-	0%	0%	0%	0%	0%	-	0%	0%	0%	0%	0%	-	0.5%	
Pedestrians	-	-	-	-	-	1	-	-	-	-	-	5	-	-	-	-	-	2	-	-	-	-	-	44		
% Pedestrians	-	-	-	-	-	100%	-	-	-	-	-	100%	-	-	-	-	-	100%	-	-	-	-	- 1	100%		
Bicycles on Crosswalk	-	-	-	-	-	0	-	-	-	-	-	0	-	-	-	-	-	0	-	-	-	-	-	0		
% Bicycles on Crosswalk	-	-	-	-	-	0%	-	-	-	-	-	0%	-	-	-	-	-	0%	-	-	-	-	-	0%		

^{*}Pedestrians and Bicycles on Crosswalk. L: Left, R: Right, T: Thru, U: U-Turn

Tue Feb 28, 2023

PM Peak (3:30 PM - 4:30 PM) - Overall Peak Hour All Classes (Motorcycles, Lights, Single-Unit Trucks, Articulated Trucks, Buses, Pedestrians, Bicycles on Road, Bicycles on Crosswalk) All Movements

ID: 1045675, Location: 48.461937, -123.299194,

Site Code: TIN000211

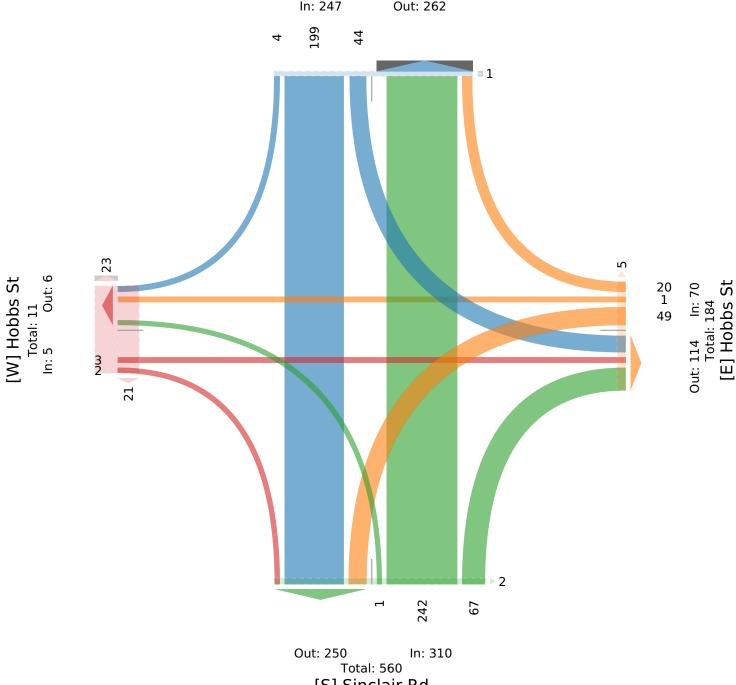


McElhanney

Provided by: McElhanney Kamloops 710 Laval Crescent, Kamloops, BC, V2C5P3, CA

[N] Sinclair Rd

Total: 509 In: 247 Out: 262



[S] Sinclair Rd